NAVAL POSTGRADUATE SCHOOL MONTEREY, CALIFORNIA 93940

NAVAL POSTGRADUATE SCHOOL, Monterey, California



CHANNELS THAT COOPERATIVELY SERVICE A DATA STREAM AND VOICE MESSAGES, II: DIFFUSION APPROXIMATIONS

by

J. P. Lehoczky

and

D. P. Gaver

November 1979

Approved for public release; distribution unlimited.

Preparedfor:NavalResearchFEDDOCS., VAD 208.14/2:NPS-55-79-028

Naval Postgraduate School Monterey, California


Rear Admiral T. F. Dedman Superintendent Jack R. Borsting Provost

This report was prepared by:

UNCLASSIFIED

SECURITY CLASSIFICATION OF THIS PAGE (When Data Entered)

REPORT DOCUMENTATION	PAGE	READ INSTRUCTIONS BEFORE COMPLETING FORM
1. REPORT NUMBER	2. GOVT ACCESSION NO.	
NPS55-79-028		
4 TITLE (and Subtitle)		5. TYPE OF REPORT & PERIOD COVERED
Channels that Cooperatively Service a Data Stream and Voice Messages, II: Diffusion		Technical
Approximations	JIII USION	6. PERFORMING ORG. REPORT NUMBER
7. AUTHOR(s)		8. CONTRACT OR GRANT NUMBER(s)
J. P. Lehoczky and D. P. Gaver		
9. PERFORMING ORGANIZATION NAME AND ADDRESS		10. PROGRAM ELEMENT. PROJECT TASK AREA & WORK UNIT NUMBERS
Naval Postgraduate School		61152N;R000-01-10
Monterey, Ca. 93940		N0001480WR0054
11. CONTROLLING OFFICE NAME AND ADDRESS		12. REPORT DATE
Chief of Naval Research		November 1979
Arlington, VA 22217		13 NUMBER OF PAGES
14. MONITORING AGENCY NAME & ADDRESS(If different	t from Controlling Office)	43 15. SECURITY CLASS. (of this report)
		Unclassified
		154. DECLASSIFICATION DOWNGRADING SCHEDULE
16. DISTRIBUTION STATEMENT (of this Report)		
IS. DISTRIBUTION STATEMENT (of this Report)		
17. DISTRIBUTION STATEMENT (of the abstract entered)	In Block 20, If different fro	m Report)
18 SUPPLEMENTARY NOTES		
19. KEY WORDS (Continue on reverse side if necessary am	d identify by block number;	
	oice Communicatio	
	on Approximation	
Queues		
Probability Models		
20. ABSTRACT (Continue on reverse side if necessary and	I identify by block number)	
A system of channels mutually acc having preemptive priority but be to queue. Approximations to the	ing a loss syste	em, and data being allowed
DD FORM 1473 EDITION OF I NOV 65 IS OBSOL	FTF	



CHANNELS THAT COOPERATIVELY SERVICE

A DATA STREAM AND VOICE MESSAGES, II: DIFFUSION APPROXIMATIONS*

J. P. Lehoczky Carneige-Mellon University Pittsburgh, PA

D. P. Gaver Naval Postgraduate School Monterey, CA

1. INTRODUCTION

In this paper, the study of the behavior of an element of a communication system carrying both data and voice traffic is continued. In a previous paper, Gaver and Lehoczky (1979), a fluid flow approximation was developed to predict the characteristics of the data queue length for such a system. The fluid flow approach applied to the case in which the data service rate, n, was large compared with the voice service rate, μ ; for example, when $n/\mu \sim 10^4$. In this paper, a different approach is taken: a Wiener process approximation is developed. The accuracy of this approximation depends on the "heavy traffic" assumption, that is that the overall traffic intensity should approach unity from below. One need not make any assumption concerning the individual parameters. It follows that the diffusion approximation complements the fluid flow approximation to give a more complete picture of the behavior of voice-data communication systems.

Research in part sponsored by ONR at Naval Postgraduate School N001480WR00067, and in part by NSF at Carnegie-Mellon University, ENG79 05526.

The communication system to be studied is essentially a part of the SENET network as described by Coviello and Vena (1975) or Barbacci and Oakley (1976). This network employs time-slotted frames. A certain portion of each frame is allocated to voice traffic, while any data traffic can use all remaining capacity including any left unused by voice. The voice traffic cannot use any unused data capacity and operates as a loss system.

We introduce probabilistic assumptions, conventional in many queueing studies. Voice traffic arrives according to a Poisson(λ) process, and each voice customer has an independent exponential(µ) service time. Data arrivals are governed by an independent Poisson(δ) process and exhibit independent exponential (η) service times. A total of c channels are reserved for exclusive use of data, while v channels can be used by both data and voice; however, voice pre-empts data. The assumptions imply that voice can be modelled as an M/M/v/v loss system, and the well-known "Erlang B" loss formula will give the loss rate. We focus our attention on the behavior of the data queue and seek to develop expressions for the steady-state distribution and the mean queue length. Many authors have studied such a system, including Halfin and Segal (1972), Halfin (1972), Fischer and Harris (1976), Bhat and Fischer (1976), Fischer (1977), Chang (1977), and Gaver and Lehoczky (1979). Only the latter paper gives approximations valid for the extreme but realistic case in which η/μ is large, and none give a Wiener approximation.

2

Rather than focus on this simple version of the problem, we wish to provide a somewhat more general analysis. The generalizations arise when one considers more complex voice service. Two types of generalizations are rated here.

In general, voice traffic is unlike data traffic. A voice communication is actually a series of bursts or talkspurts separated by silence. It is reasonable to model a conversation as a two-state Markov chain of alternating talk and silence. Exponential holding times are appropriate for talkspurt and silence lengths, see Brady (1965). During the periods of silence, the voice channel is available for data traffic. This extra channel capacity can serve to allow for increased data utilization, or to reduce the data queue length, or both. The voice process can be described by a Markov chain for which each state provides a description of the number of voice customers requesting service and the number actually using the channel. For each voice state one can compute the number of channels available for data, and thus the data transition rates.

A second generalization allows for the addition of extra voice channels by reducing the quality. One strategy available to provide adequate voice and data capacity is to assign voice users to certain acceptable quality voice channels, say 6 or 8 KBPS. When a specified number of voice users are in the system, new voice users are assigned to less acceptable channels, say with 2 or 4 KBPS. In this way, one has increased the number of voice users that can be serviced at the expense of the guality of the voice

3

transmissions. This situation can also be incorporated into our structure. One again defines voice states: each state provides a description of the voice channels in use. One can specify a generator Q for the Markov process over the states and use it to compute the channel availability for data for each state. To include this and other possible generalizations, we assume that the voice process is a continuous time Markov chain with finite state space and that it subordinates the data queue length process. We will work out formulas for the special case in which the voice is an M/M/v/v queueing system.

2. Diffusion Approximation Approach

We assume that the voice process {V(t), $t \ge 0$ } can be described by a Markov chain with state space {1,2,...,N}. We let this Markov chain have generator $Q = (q_{ij})$, an N × N matrix, and stationary distribution n. An important special case occurs when voice operates as an M/M/v/v loss system in which case

and then $\pi = (\pi_0, \dots, \pi_v)$ with

$$\pi_{i} = \frac{\rho_{v}^{i}/i!}{\sum_{j=0}^{v} \rho_{v}^{j}/j!}, \qquad \rho_{v} = \frac{\lambda}{\mu}.$$

5

Each voice state i gives a number of channels available for data, say c_i . From c_i one can compute the rate, r_i , at which the data queue increases or decreases. Here $r_i = \delta - \eta c_i$. We let

$$R_{\sim} = \begin{pmatrix} r_{1} & O \\ \vdots & \vdots \\ C & r_{N} \end{pmatrix}$$
(2.2)

For stability one requires $\sum_{i=1}^{N} \pi_i r_i < 0$. In the special case for which Q is given by (2.1), these conditions become

$$\sum_{i=0}^{v} \frac{\rho_{v}^{i}}{i!} (\delta - (c + v - i)\eta) < 0$$

where data has exclusive use of c channels and the voice has v channels. This condition can be written $\rho < 1$ where $\rho = (\rho_d + \rho_v(1-q))/(c+v), \rho_d = \delta/\eta, \rho_v = \lambda/\mu$, and q is the blocking probability

$$q = \frac{\rho_v^v / v!}{\sum_{j=0}^v \rho_v^j / j!}$$

We develop a Wiener process approximation under a heavytraffic assumption that $\sum_{i=1}^{N} r_i \pi_i \neq 0$. This entials finding an appropriate infinitesimal mean and variance. Locally the data queue length process does not resemble a Wiener process. If voice is in state i, the change in the data queue is nearly deterministic and equal to r_i dt rather than a normally distributed random variable. Nevertheless, if we consider a longer period of time, say [t, t+T] with T large, then the change in queue length will be more reasonably assumed to be normally distributed. The next section contains the outline of a proof that a suitably sealed version of the process converges to a Wiener process. This proof does not require the fluid flow approach of η/μ large, so a slightly more refined variance term is derived. The Wiener process derived will have a reflecting barrier at 0.

The voice process subordinates the data process; see Feller [], pp. for the notion of subordination. If voice is in state V(t), then the data queue is increasing at rate $r_{V(t)}$ over [0, t + dt]. The expected change over [t, t+T] is given by

$$E \int_{t}^{t+T} r_{V(s)} ds = \int_{t}^{t+T} E(r_{V(s)}) ds = \int_{t}^{t+T} \sum_{i=1}^{N} r_i P(v(s)=i) ds .$$

For the case of T large we can assume V(t) has the stationary distribution, thus V(s) has distribution π for all s. The expected change over [t, t+T] thus becomes T $\sum_{i=1}^{N} r_i \pi_i$. Notice that the data queue is very large, so the boundary is not encountered. For a Wiener process, this expected change would be

mT again assuming that the boundary is not encountered. We thus find

$$\mathbf{m} = \sum_{i=1}^{N} \mathbf{r}_{i} \pi_{i} = \pi^{T} \mathbf{R}_{i} \qquad (2.3)$$

We follow a similar method to determine σ^2 . The variance in the change in the data queue length over [t, t+T] is given by

$$\operatorname{Var} \int_{t}^{t+T} r_{V(s)} ds$$
.

We again assume V(s) has distribution $\underline{\pi}$, so this variance is equal to

$$\operatorname{Var} \int_{0}^{T} r_{V(s)} ds$$

= $E \left(\int_{0}^{T} r_{V(s)} ds \right)^{2} - \left(E \int_{0}^{T} r_{V(s)} ds \right)^{2} = E \left(\int_{0}^{T} r_{V(s)} \right)^{2} - \left(\frac{\pi R l}{2} \right)^{2} T^{2}$

The last term can be computed to be

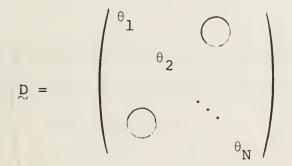
$$E\left(\int_{0}^{T} r_{V(s)} ds\right)^{2} = E \int_{0}^{T} \int_{0}^{T} r_{V(s)} r_{V(t)} ds dt = \int_{0}^{T} \int_{0}^{T} E\left(r_{V(s)} r_{V(t)}\right) ds dt$$
$$= 2 \int_{0}^{T} \int_{0}^{T} \sum_{i=1}^{N} r_{i} P(V(s)=i) E\left(r_{V(t)} | V(s)=i\right) ds dt$$

$$= 2 \int_{0}^{T} \int_{0}^{T} \sum_{i=1}^{N} r_{i} \pi_{i} \sum_{j=1}^{N} r_{j} P(v(t)=j|V(s)=i) ds dt .$$

We let $p_{ij}(u) = P(V(u)=j|V(0)=i)$ and $P(u) = (p_{ij}(u))$. The Kolmogorov forward equations give $P(u) = \exp(Qu)$ where $\exp(M) = I + M + M^2/2! + \cdots$ for a square matrix M. One can reexpress the second moment in matrix form as

$$E\left(\int_{0}^{T} r_{V(s)} ds\right)^{2} = 2 \int_{0}^{T} \int_{0}^{t} \pi R \exp(Q(t-s)) R ds dt$$
$$= 2\pi R \int_{0}^{T} \int_{0}^{t} \exp(Qu) du dt R dt$$

In view of the fact that Q is singular, one can most easily carry out the required integration by introducing the eigenvalue decomposition $Q = \Phi D \Psi$ with

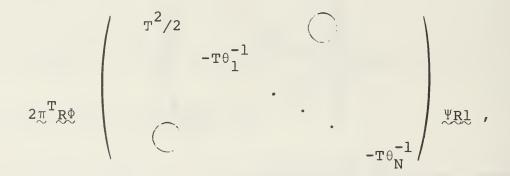


a diagonal matrix of eigenvalues,

$$\underline{\Phi} = (\underline{1}, \underline{\psi}_2, \ldots, \underline{\psi}_N), \qquad \underline{\Psi} = (\underline{\pi}, \underline{\psi}_2, \ldots, \underline{\psi}_N)^T ,$$

the associated right- and left-eigenvectors. Here $\Phi \Psi = \Psi \Phi = I$. Since Q is irreducible and finite θ_i has a negative real part for $2 \leq i \leq N$. It follows that

with $\alpha_i = \theta^{-i} (\theta^{-i} (e^{\theta_i T} - 1))$. Since θ_i has a negative real part $\alpha_i \sim -T/\theta_i$ as $T \neq \infty$. For large T, the second moment can be written approximately as



thus the variance is given by

The first and last terms cancel to give

For a Wiener process, this variance would be given by $T\sigma^2$. We let

$$Q^{-} = \Phi \begin{pmatrix} 0 & & & \\ \theta_{2}^{-1} & & \\ & \ddots & \\ & & \ddots & \\ & & & \theta_{N}^{-1} \end{pmatrix} \overset{\Psi}{\sim}$$
(2.5)

so Q is a reflexive generalized inverse of Q obtained by reciprocating nonzero eigenvalues. We note that both QQ Q = Q and Q QQ = Q hold, thus we write

$$\frac{\sigma^2}{2} = -\pi^T \frac{RQ}{c} \frac{Rl}{c}$$

$$m = \pi^+ \frac{Rl}{c} < 0 .$$

$$(2.6)$$

The crucial parameter $2m/\sigma^2$ can thus be calculated.

We illustrate the formulas in (2.6) for the special case where Q is given by (2.1). For this case

 $= \frac{1}{\mu} \mathbb{Z}^{T} \mathbb{R} \mathbb{S}^{-} (\mathbb{R} - \mathbb{M} \mathbb{I}) \mathbb{I} + \frac{\mathbb{M}}{\mu} \mathbb{Z}^{T} \mathbb{R} \mathbb{S}^{-} \mathbb{I} .$

For our choice of s_{1}^{-} , s_{2}^{-} , s_{2}^{-} , thus

$$\frac{\sigma^2}{2} = \frac{1}{\mu} \underset{\sim}{\pi} \frac{\pi^T RS}{K} (R - mI) = \frac{1}{\mu} \underset{\sim}{\pi} \frac{\pi^T RS}{K} y$$

where y = (R - mI). We note that $\pi^T y = 0$, so if z = S y, then Sz = y is a consistent set of equations and $\pi^T z = 0$.

In general one can solve (2.6) by direct calculation of Q^{-} ; however, this is rarely possible. A second approach is to solve $Qz = \chi$ subject to $\pi^{T}z = Q$. For Q of form (2.1), this can be carried out. The equations become

$$\rho_{v}(z_{i} - z_{i-1}) - (i-1)(z_{i-1} - z_{i-2}) = r_{i-1} - m, 1 \le i \le v$$
$$-v(z_{v} - z_{v-1}) = r_{n} - m$$
(2.7)
$$\sum_{i=0}^{v} \frac{\rho_{v}^{i}}{i!} z_{i} = 0.$$

One can easily find

$$z_{k} - z_{k-1} = \frac{\sum_{j=0}^{k-1} \pi_{j}(r_{j} - m)}{\frac{\rho_{v}\pi_{k-1}}{\rho_{v}}}.$$

We define

$$T_{k} = \sum_{j=0}^{k} \pi_{j}(r_{j} - m).$$

Thus $T_v = 0$ and $z_k - z_{k-1} = T_{k-1}/\rho_v \pi_{k-1}$. Moreover

$$z_{k} = z_{0} + \sum_{j=1}^{k} z_{j} = z_{0} + \sum_{j=1}^{k} \frac{T_{j-1}}{\rho_{v}\pi_{j-1}}$$

The $\sum_{i=0}^{v} \pi_i z_i = 0$ condition gives

$$z_0 = -\sum_{k=1}^{v} \pi_k \sum_{j=1}^{k} \frac{T_{j-1}}{\rho_v \pi_{j-1}}$$

The vector $\underset{\sim}{z}$ has now been explicitly determined, and it remains to compute

$$\frac{1}{\mu} \underset{\sim}{\pi}^{\mathrm{T}} \underset{\sim}{\mathrm{Rz}} = \frac{1}{\mu} \underset{\sim}{\pi}^{\mathrm{T}} \underset{\sim}{\pi} (z_0 \underset{\sim}{1} + (0, u_1, \ldots, u_v))$$

with

$$u_{k} = \sum_{j=1}^{k} \frac{T_{j-1}}{\rho_{v} T_{j-1}} .$$

We find

$$\frac{1}{\mu} \pi^{T} R z = -\frac{m}{\mu} z_{0} + \frac{1}{\mu} \sum_{k=1}^{V} \pi_{k} r_{k} \sum_{i=1}^{k} \frac{T_{i-1}}{\rho_{v} \pi_{i-1}}$$

$$= \frac{1}{\mu} \sum_{k=1}^{V} \pi_{k} (r_{k} - m) \sum_{i=1}^{k} \frac{T_{i-1}}{\rho_{v} \pi_{i-1}}$$

$$= \frac{1}{\mu} \sum_{i=1}^{V} \frac{T_{i-1}}{\rho_{v} \pi_{i-1}} \sum_{k=i}^{V} \pi_{k} (r_{k} - m) = \frac{1}{\mu} \sum_{i=1}^{V} \frac{T_{i-1}}{\rho_{v} \pi_{i-1}} \left(-\frac{\sum_{k=0}^{i-1} \pi_{k} (r_{k} - m) \right)$$

$$= \frac{m^{2}}{\mu} \sum_{i=1}^{V} \frac{m^{2}}{\rho_{v} \pi_{i-1}} \sum_{k=i}^{V} \pi_{k} (r_{k} - m) = \frac{1}{\mu} \sum_{i=1}^{V} \frac{T_{i-1}}{\rho_{v} \pi_{i-1}} \left(-\frac{\sum_{k=0}^{i-1} \pi_{k} (r_{k} - m) \right)$$

$$= -\frac{1}{\mu} \sum_{i=1}^{V} \frac{T_{i-1}}{\rho_{v}\pi_{i-1}} = -\frac{1}{\mu} \sum_{i=0}^{V-1} \frac{T_{i}}{\rho_{v}\pi_{i}}.$$

We thus derive

=

$$\frac{\sigma^2}{2} = \frac{1}{\mu} \sum_{i=0}^{\nu-1} \frac{T_i^2}{\nu_i} , \quad T_i = \sum_{j=0}^{i} \pi_j (r_j - m)$$
(2.8)

For the special case considered $r_j = S - (c+v-j)\eta = \eta (\rho_d - (c+v) + j)$. One finds

$$m = \sum_{i=0}^{v} \eta(\rho_d - (c+v)+j) \frac{\rho_v^j}{j!s_v}$$

=
$$\eta [\rho_d - (c+v) + \rho_v (1-q)]$$

where $q = \rho_V^V / v! S_V$ is the blocking probability. Thus m = $-\eta (c+v) (1-\rho)$. Plugging into (2.8) we find

$$\frac{\sigma^2}{2} = \frac{\eta^2}{\rho_v^{\mu}} \sum_{i=0}^{v-1} \frac{\left(\sum_{j=0}^{i} \frac{\rho_v^{j}}{j!} \left[\rho_d - (c+v)\rho + j\right]\right)^2}{s_v \rho_v^{i} / i!}$$

This can be simplified by letting $q_i = \rho_v^i/i!S_i$, the blocking probability for an M/M/i/i system with traffic intensity ρ_v . We find

$$\frac{\sigma^2}{2} = \frac{\eta^2 \rho_v}{\mu} \sum_{i=0}^{v-1} \frac{s_i}{s_v} \frac{(q_i - q_v)^2}{q_i} , \qquad s_i = \sum_{j=0}^{i} \frac{\rho_v^j}{j!} . \qquad (2.9)$$

The special case v = 1 gives

$$\frac{\sigma^2}{2} = \frac{\eta^2}{\mu} \frac{\rho_v}{(1 + \rho_v)^2}$$

We thus have given explicit formulas for the infinitesimal mean and variance of a Wiener process with reflecting barrier at 0. One can therefore use standard results for Wiener processes with reflecting barriers to derive the stationary distribution--it will be exponential with parameter $2m/\sigma^2$. The stationary mean queue length will thus be $\sigma^2/2m$; where σ^2 and m are given by (2.6) and (2.8). For example when v = 1 and c = 0

$$\frac{\sigma^2}{2m} = \frac{\eta}{\mu} \frac{\rho_v}{(1-\rho)(1+\rho_v)^3}$$

This is developed under heavy traffic conditions, i.e., $\rho \neq 1$. For such conditions

 $\rho_d + \frac{\rho_v}{1 + \rho_v} \rightarrow 1$

or

$$\left| \rho_{d} - \frac{1}{1 + \rho_{v}} \right| \rightarrow 0$$

It follows that the above expression is also

$$\frac{\eta}{\mu} \frac{\rho_v \rho_d}{(1-\rho) (1+\rho_v)^2}$$

in agreement with Fischer (1977) and Gaver and Lehoczky (1979).

The characterization of the data queue as a Wiener process with reflecting barrier allows one to discuss the dynamics of the data queue. For example, suppose the data queue is at level x at time t where x is large. One might wish to study the time that elapses until the queue becomes empty. This is the duration of a busy period started at x, and corresponds to a first-passage time for a Wiener process which we denote by t_x . Moreover one might also be interested in the area beneath the sample path until it reaches the boundary of Q, since this area gives the total time waited by all customers involved in the busy period. We let this area be A(x) and seek to compute $t_x = E(T_x)$ and a(x) = E(A(x)). Straightforward backward equation or martingale arguments give

16

$$t_x = -x/m$$

a(x) = $-\frac{x^2}{2m} + \frac{\sigma^2}{2m^2} x$

where m is negative, and m and σ^2 are given earlier. The distribution of the first passage time can also be easily calculated; however, its Laplace transform is most convenient to find and is given by

$$E(e^{-ST}x) = \exp\left[\left(\frac{x}{\sigma}\right) - \left(\frac{m}{\sigma}\right) - \sqrt{\left(\frac{m}{\sigma}\right)^2 + 2s}\right]$$
(2.11)

(2.10)

4. A Refined Diffusion Approximation

In this section we continue the development of a diffusion approximation for the data queue length process. The analysis is patterned after the important semigroup methods of Burman [1979]. One develops a sequence of Markov processes and studies the behavior of their generators. One shows that the generators converge and hence concludes that the associated semi-groups converge. This entails the convergence of the finite dimensional distributions. The limiting finite dimensional distributions will be those of a certain Brownian motion. The theory underlying this approach is based on theorems of Trotter and Kato, Kurtz and Burman; the reader is referred to Burman (1979) for technical details. We will illustrate the approach in the context of the special case v = 1, c = 0. The method applies to the case of general c and v but the details are not given here.

Let $\{V(t), t \ge 0\}$ be the voice process, a Markov process with state space $\{0,1\}$. Let N(t) be the data system size at time t. We study the sequence of Markov processes $\langle \{(X_n(t), V_n(t)), t \ge 0\} \rangle_{n=1}^{\infty}$ where

$$X_{n}(t) = N(nt) / \sqrt{n}$$
 and $V_{n}(t) = V(nt)$. (3.1)

The generator of this bivariate process is easy to compute since $V_n(t)$ subordinates $X_n(t)$. Let f(x,k) be a function with domain $[0,\infty) \times \{0,1\}$ which is smooth as a function of x for each k = 0,1. The generator is given by

18

$$A_{n}f(x,k) = \begin{cases} \delta n[f(x + 1/\sqrt{n}, k) - f(x,k)] \\ + (1-k)\eta n[f(x - 1/\sqrt{n}, k) - f(x,k)] + nQf(x,k) \\ for \quad x \ge 1/\sqrt{n} \end{cases}$$
(3.2)
$$\delta n[f(1/\sqrt{n}, k) - f(0,k)] + nQf(0,k) \\ for \quad x = 0 .$$

where Q is the generator of the M/M/1/1 voice process and is given by (2.1).

Next expand in a Taylor series and collect terms to rewrite (3.2) as

$$A_{n}f(x,k) = \begin{cases} nQf(x,k) + \sqrt{n} f_{x}(x,k) (\delta - (1-k)\eta) \\ + \frac{1}{2} f_{xx}(x,k) (\delta + (1-k)\eta) + o(1) \\ for x \ge 1/\sqrt{n} \end{cases}$$

$$(3.3)$$

$$nQf(0,k) + \sqrt{n} f_{x}(0,k)\delta + \frac{1}{2} f_{xx}(x,k)\delta + o(1) \\ for x = 0 \end{cases}$$
where $f_{x}(x,k) = \frac{\partial}{\partial x} f(x,k)$ and $f_{xx}(x,k) = \frac{\partial^{2}}{\partial x} f(x,k)$.

We wish to let $n \rightarrow \infty$ and focus attention on the data queue process alone. To derive a diffusion limit for the data

queue process alone, we introduce a sequence of functions $\langle f_n(x,k) \rangle_{n=1}^{\infty}$ for which $f_n(x,k) \neq f(x)$, where f is a smooth function satisfying f'(0) = 0. We wish to study the limiting behavior of $A_n f_n(x,k)$. Let

$$f_n(x,k) = f(x) + \frac{1}{\sqrt{n}} g(x,k) + \frac{1}{n} h(x,k)$$

where g and h are smooth. Clearly $f_n(x,k) \neq f(x)$. Substitution in (3.3) gives

$$A_{n}f_{n}(x,k) = \begin{cases} nQf(x) + \sqrt{n}[Qg(x,k) + f'(x)(\delta - (1-k)\eta)] \\ + [Qh(x,k) + g_{x}(x,k)(\delta - (1-k)\eta) + \frac{1}{2}f''(x)(\delta + (1-k)\eta)] \\ & x \ge 1/\sqrt{n} \qquad (3.4) \\ nQf(0) + \sqrt{n}[Qg(0,k) + f'(0)\delta] \\ + [Qh(0,k) + g_{x}(0,k)\delta + \frac{1}{2}f''(0)(\delta)] \qquad x = 0 . \end{cases}$$

We first note that Qf(x) = 0 since Q operates on the voice or k component only, not on the data. This eliminates the first terms nQf(x) and nQf(0). We next examine the $Qg(x,k) + f'(x)(\delta - (1-k)\eta)$ term. This can be rewritten as

 $Qg(x,k) + f'(x) [\delta - (1-k)\eta - ((\delta - \eta) + \delta \rho_v)/(1 + \rho_v)$

+ f'(x)((
$$\delta - \eta$$
) + $\delta \rho_{v}$)/(l + ρ_{v})
= Qg(x,k) + f'(x) $\left[- \frac{\rho_{v}}{1 + \rho_{v}} + k \right] = f'(x) \eta(1-\rho)$

We now select the function g(x,k) so that

$$Qg(\mathbf{x},\mathbf{k}) = -\mathbf{f}'(\mathbf{x}) \left[-\frac{\rho_{\mathbf{v}}}{1+\rho_{\mathbf{v}}} + \mathbf{k} \right] \eta$$

The function g(x,k) must satisfy the equations

$$\lambda (g(x,1) - g(x,0)) = f'(x) \frac{\eta \rho_{v}}{1 + \rho_{v}}$$

$$(3.5)$$

$$-\mu (g(x,1) - g(x,0)) = -f'(x) \frac{\eta}{1 + \rho_{v}}$$

The above equations are consistent and redundant, thus any g(x,k) for which

$$g(x,1) - g(x,0) = \frac{f'(x)\eta}{\mu(1 + \rho_v)}$$

will suffice. We select

$$g(x,0) = \frac{1}{2} f'(x)$$

$$g(x,1) = (\frac{1}{2} + \frac{\eta}{\mu(1 + \rho_{v})}) f'(x) \qquad (3.6)$$

or

$$g(x,k) + (\frac{1}{2} + \frac{\eta k}{\mu(1 + \rho_v)}) f'(x)$$

This choice of g gives

$$A_{n}f_{n}(x,k) = \begin{cases} -\sqrt{n} \eta (1-\rho) f'(x) + [Qh(x,k) + \left(\frac{1}{2} + \frac{\eta k}{\mu (1+\rho_{v})}\right) f''(x) (\delta - (1-k) \eta) \\ + \frac{1}{2} f''(x) (\delta + (1-k) \eta)], & x \ge 1/\sqrt{n} \\ \sqrt{n} \left(f'(0)\delta + f'(0) \frac{\eta (\rho_{v} - k (1+\rho_{v})}{\mu (1+\rho_{v})} \right) \\ + \left[Qh(0,k) + \left(\frac{1}{2} + \frac{\eta k}{\mu (1+\rho_{v})}\right) f''(0)\delta + \frac{1}{2} f''(0)\delta \right] \\ x = 0 \end{cases}$$

Equation (3.7) can be rewritten recalling f'(0) = 0 as

$$A_{n}f_{n}(x,k) = \begin{cases} -\sqrt{n} \eta(1-\rho)f'(x) + \left[Qh(x,k) + \eta f''(x)\right] \left\{ \frac{1}{2} + \frac{\eta k}{\mu(1+\rho_{v})} (\rho_{d}-(1-k)) + \frac{1}{2} (\rho_{d} + (1-k))\right\} \right\} + o(1), \quad x \ge 1/\sqrt{n} \\ (3.8)$$

$$Qh(0,k) + \eta f''(0) \left[\rho_{d} \frac{1}{2} + \frac{\eta k}{\mu(1+\rho_{v})} + \frac{1}{2} \rho_{d}\right], \quad x = 0$$

or

$$A_{n}f_{n}(x,k) = \begin{cases} -\sqrt{n} \eta(1-\rho) f'(x) + \left[\Omega h(x,k) + f''(x) \eta \cdot \rho_{d} \left(1 + \frac{\eta k}{\mu(1+\rho_{v})} \right) \right] + o(1) \\ x \ge 1/\sqrt{n} \end{cases}$$

$$(3.9)$$

$$Qh(0,k) + f''(0) \eta \rho_{d} \left(1 + \frac{\eta k}{\mu(1+\rho_{v})} \right) + o(1), \quad x = 0$$

We rewrite

$$Qh(x,k) + f''(x)\eta\rho_d + \left(\frac{\eta_k}{\mu(1+\rho_v)}\right)$$

as

$$\phi h(\mathbf{x},\mathbf{k}) + f'(\mathbf{x}) \frac{\eta^2 \rho_d}{\mu (1+\rho_v)} \left(\mathbf{k} - \frac{\rho_v}{1+\rho_v}\right) + f''(\mathbf{x}) \eta \rho_d \left(\frac{\eta \rho_v}{\mu (1+\rho_v)^2} + 1\right)$$

and choose h(x,k) so that

$$Qh(x,k) = -f''(x) \frac{\eta^2 \rho_d}{\mu(1+\rho_v)} \left(k - \frac{\rho_v}{1+\rho_v}\right)$$

The function h(x,k) must satisfy

$$\lambda(h(x,1) - h(x,0)) = f''(x) \frac{\eta^2 \rho_d \rho_v}{\mu(1 + \rho_v)^2}$$

(3.10)

$$-\mu(h(x,1) - h(x,0)) = -f''(x) \frac{\eta^2 \rho_d}{\mu(1+\rho_v)^2}$$

These equations are consistent and redundant so a manifold of solutions are possible. Any one will suffice. This choice of h(x,k) allows one to rewrite (3.9) as

$$A_{n}f_{n}(x,k) = \begin{cases} -\sqrt{n} \eta (1-\rho) f'(x) + f''(x) \eta \rho_{d} \left(\frac{\eta \rho_{v}}{\mu (1+\rho_{v})^{2}} + 1\right) + o(1) \\ x \ge 1/\sqrt{n} \\ f''(0) \eta \rho_{d} \left(\frac{\eta \rho_{v}}{\mu (1+\rho_{v})^{2}} + 1\right) + o(1) \end{cases}$$
(3.11)

We now let $n \neq \infty$. In order for (3.11) to converge to a sensible limit, we must invoke the heavy traffic approximation, that $\rho \neq 1$. Specifically we let $\rho = \rho_n = 1 - (\theta/\sqrt{n})$ for some $\theta > 0$. Equation (3.11) becomes in the limit

$$A_{n}f_{n}(x,k) \longrightarrow \begin{cases} -\eta\theta f'(x) + f''(x)\eta\rho_{d}\left(\frac{\eta\rho_{v}}{\mu(1+\rho_{v})^{2}} + 1\right), & x > 0 \\ f''(0)\eta\rho_{d}\left(\frac{\eta\rho_{v}}{\mu(1+\rho_{v})^{2}} + 1\right), & x = 0 \quad (3.12) \\ f''(0) = 0 \end{cases}$$

This is the generator of a Wiener process with reflecting barrier at 0, drift of $-\eta\theta$, and

$$\frac{\sigma^2}{2} = \eta \rho_d \left(\frac{\eta \rho_v}{\mu (1 + \rho_v)^2} + 1 \right)$$

.

The stationary distribution for such a process is an exponential

distribution with parameter

$$\frac{1}{\rho_{d}}\left(\frac{\eta \rho_{v}}{\mu(1+\rho_{v})^{2}}+1\right)$$

thus the mean queue length is given by

$$\frac{\rho_{d}}{\theta} \left(\frac{\eta \rho_{v}}{\mu \left(1 + \rho_{v}\right)^{2}} + 1 \right) .$$

It is informative to try to apply this heavy traffic result to a case in which ρ is near but less than 1. One might replace θ by \sqrt{n} (1- ρ). Since we have scaled by \sqrt{n} , the stationary distribution of N(t), the unscaled queue length should be approximately exponential with parameter

$$\frac{(1-\rho)}{\rho_{d}\left(\frac{\eta\rho_{v}}{\mu(1+\rho_{v})^{2}}+1\right)}$$

The mean queue length becomes

$$\frac{\rho_{d}}{1-\rho} \left(\frac{\eta \rho_{v}}{\mu (1+\rho_{v})^{2}} + 1 \right)$$

This result is in exact agreement with Fischer (1977) and is therefore exact. The fluid flow approximation treats η/μ as being large, hence $[\eta \rho_v/\mu (1+\rho_v)^2]$ is assumed to dominate 1. This gives $(\eta \rho_d \rho_v)/[\mu (1+\rho_v)^2 (1-\rho)]$ as the fluid flow mean queue length found in Gaver and Lehoczky (1979) and in Section 2 of this paper. The diffusion approximation thus found represents a refinement of the fluid flow diffusion approximation. Even if η/μ is large, ρ_{μ} may be small, so the 1 may be important.

Once the Wiener process infinitesimal drift and variance have been found, one can also use the dyanmics of the Wiener process to model the dynamics of the data queue process. Busy period distributions, areas, and transient behavior in general can be determined.

BIBLIOGRAPHY

Barbacci, M. R. and Oakley, J. D. (1976). "The integration of Circuit and Packet Switching Networks Toward a SENET Implementation," 15th NBS-ACM Annual Technique Symposium.

Bhat, U. N. and Fischer, M. J. (1976). "Multichannel Queueing Systems with Heterogeneous Classes of Arrivals," <u>Naval Research</u> Logistics Quarterly 23

Brady, P. T. (1967). "A Statistical Analysis of On-Off Patterns in 16 Conversations." Bell S.T.J., 73-91.

Burman, D. Y. (1979). "An Analytic Approach to Diffusion Approximations in Queueing." Ph.D. Dissertation, New York University.

Chang, Lih-Hsing (1977). "Analysis of Integrated Voice and Data Communication Network," Ph.D Dissertation, Department of Electrical Engineering, Carnegie-Mellon University, November.

Coviello, G. and Vena, P. A. (1975). "Integration of Circuit/ Packet Switching in a SENET (Slotted Envelop NETwork) Concept," National Telecommunications Conference, New Orleans, December, pp. 42-12 to 42-17.

Fischer, M. J. (1977a). "A Queueing Analysis of an Integrated Telecommunications System with Priorities," INFOR 15

Fischer, M. J. (1977b). "Performance of Data Traffic in an Integrated Circuit- and Packet-Switched Multiplex Structure," DCA Technical Report.

Fischer, M. J. and Harris, T. C. (1976). "A Model for Evaluating the Performance of an Integrated Circuit- and Packet-Switched Multiplex Structure," IEEE Trans. on Comm., Com-24 February.

Halfin, S. (1972). "Steady-state Distribution for the Buffer Content of an M/G/l Queue with Varying Service Rate," SIAM J. Appl. Math., 356-363.

Halfin, S. and Segal, M. (1972). "A Priority Queueing Model for a Mixture of Two Types of Customers," <u>SIAM J. Appl. Math.</u>, 369-379.

27

INITIAL DISTRIBUTION LIST

Number	of	Copies
number	OT.	CODICS

Defense Documentation Center Cameron Station Alexandria, VA 22314	2
Library Code Code 0142 Naval Postgraduate School Monterey, CA 93940	2
Library Code 55 Naval Postgraduate School Monterey, Ca. 93940	1
Dean of Research Code 012A Naval Postgraduate School Monterey, Ca. 93940	1
<pre>Attn: A. Andrus, Code 55 D. Gaver, Code 55 D. Barr, Code 55 P. A. Jacobs, Code 55 P. A. W. Lewis, Code 55 P. Milch, Code 55 R. Richards, Code 55 R. G. Sovereign, Code 55 R. J. Stampfel, Code 55 R. R. Read, Code 55 J. Wozencraft, Code 74</pre>	1 25 1 1 1 1 1 1 1 1 1 1
Mr. Peter Badgley ONR Headquarters, Code 102B 800 N. Quincy Street Arlington, VA 22217	1
Dr. James S. Bailey, Director Geography Programs, Department of the Navy ONR Arlington, VA 93940	1
Prof. J. Lehoczky Dept. of Statistics Carnegie Mellon University Pittsburgh, PA. 15213	5

DISTRIBUTIO		of Copies
STATISTICS AND PREBABILITY CFFICE OF NAVAL RESEARCH		1
COEE 436 AFLINGTUN VA	22217	
CFFICE OF NAVAL RESEARCH NEW YORK AREA CEFICE 715 BRDACWAY - ETH FLOOR ATTN: CR. ROBER GRAFTCN NEW YORK, NY	10003	1
DIRECTOR CFFICE OF NAVAL RESEARCH ER 536 SCUTH CLAFK STREET ATTN: DEPUTY AND CHIEF SCIE CHICAGO, IL	ANCH OFF ENTIST 60605	1
LIERARY NAVAL OCEAN SYSTEMS CENTER SAN DIEGO CA	92152	1
NAVY LIBRAFY NATIONAL SPACE TECHNOLOGY LA ATTN: NAVY LIERARIAN BAY ST. LGUIS MS	9 B B B B B B B B B B B B B B B B B B B	1
NAVAL ELECTRONIC SYSTEMS COM NAVELEX 32C NATIONAL CENTER NO. 1 ARLINGTON VA 2	IMAND 0360	1
DIFECTOR NAVAL REAEARCH LAEC ATTN: LIERARY (DURL) CODE 2025 WASHINGTON, C.C.	RATORY 0375	1
TECHMICAL INFORMATION CIVISIONAVAL RESEARCH LABORATORY WASHINGTON, D. C.		1
20	0375	

.

4

PRCF. C. R. BAKER DEPARTMENT CH STATISTICS UNIVERSITY OF NOTRH CAFCLINA CHAPEL HILL, NOFTH CARGLINA 27514	1
PRCF. R. E. DECHHOFER CEPARTMENT OF OPERATIONS RESEARCH CORNELL UNIVERSITY ITHACA NEW YORK 14850	1
FRCF. N. J. BERSHAC SCHOOL OF ENCINEERING UNIVERSITY OF CALIFORNIA IRVINE CALIFORNIA 92664	1
P. J. BICKEL DEPARTMENT OF STATISTICS UNIVERSITY OF CALIFORNIA BERKELEY, CALIFORNIA 54720	1
FFOF. F. W. BLOCK DEPARTHENT OF MATHEMATICS UNIVERSITY OF PITTSBURGH FITTSBURGH FA 15260	1
PROF. JOSEPH BLUM DEPT. OF MATHEMATICS, STATISTICS AND COMPLTER SCIENCE THE AMERICAN UNIVERSITY WASHINGTON CC 20016	1
PROF. R. A. BRADLEY DEFARTMENT OF STATISTICS FLORIDA STATE UNIVERSITY TALLAHASSEE , FLORIDA 32306	1
FROF. R. E. BARLOW OPERATIONS RESEARCH CENTER COLLEGE OF FRGINGERING UNIVERSITY OF CALIFORNIA BERKLEY CALIFORNIA 94720	1
MR. C. N EENNETT NAVAL COASTAL SYSTEMS LAECRATORY CCUI PICI FANAMA CITY, FLORIDA 32401 30	1

.

PRCF. L. N. PHAT COMPUTER SCIENCE / OPERATIONS RESEARCH CENTER SOUTHERN METHODIST UNIVERSITY DALLAS TEXAS 75275	.1
FROF. W. R. ELISCHKE DEPT. OF GUANTITATIVE BUSINESS ANALYSIS UNIVERSITY OF SOUTHERN CALIFORNIA LOS ANGELES, CALIFORNIA 90007	1
CR. DERRILL J. BERDELON NAVAL UNEEFWATER SYSTEMS CENTER CODE 21 NEWPORT RI 02840	1
J. E. BOYER JR DEPT. OF STATISTICS SOUTHERN METHODIST UNIVERSITY DALLAS TX 75275	1
DR. J. CHANDRA U. S. ARMY RESEARCH F. G. EOX 12211. RESEARCH TRIANGLE PARK NUFTH CARCLINA 27706	l
FRGE. F. CHERNOFF DEPT. OF MATHEMATICS MASS INSTITUTE OF TECHNOLOGY CAMBRIDGE. MASSACHUSETTS 02139	. 1
PFOF. C. CERMAN DEFARTMENT OF CIVIL ENGINEERING AND ENGINEERING MECHANICS COLUMEIA UNIVERSITY NEW YORK NEW YORK 10027	1
PRCF. R. L. DISNEY VIRGINIA POLYTECHNIC INSTITUTE AND STATE UNIVERSITY DEFT. CF INCUSTRIAL ENGINEERING AND OPERATIONS RESEARCH ELACKSEURE, VA 24061	1

DISTRIBUTION LIST

MR. GENE F. GLEISSNER AFFLIED MATHEMATICS LABORATORY CAVID TALLOR NAVAL SHIP RESEARCH AND DEVELOFMENT CENTER BETHESDA 1 **D**M 20084 PROF. S. S. GUPTA DEPARTMENT OF STATISTICS PURCUE UNIVERSITY LAFAYETTE INDIANA 47907 1 FROF. C. L. HANSON DEPT OF MATH. SCIENCES STATE UNIVERSITY OF NEW YORK, BINGHAMTON BINGHAMTON 1 NY 13901 1 Prof. M. J. Hinich Dept. of Economics Virginia Polytechnica Institute and State University Blacksburg, VA 24061 1 Dr. D. Depriest, ONR, Code 102B 800 N. Quincy Street Arlington, VA 22217 1 Prof. G. E. Whitehouse Dept. of Industrial Engineering Lehigh University Bethlehem, PA 18015 1 Prof. M. Zia-Hassan Dept. of Ind. & Sys. Eng. Illinois Institute of Technology Chicago, IL 60616 Prof. S. Zacks 1 Statistics Dept. Virginia Polytechnic Inst. Blacksburg, VA 24061 Head, Math. Sci Section 1 National Science Foundation 1800 G Street, N.W. Washington, D.C. 20550

No. of Copies

Dr. H. Sittrop Physics Lab., TNO P.O. Box 96964 2509 JG, The Hague The Netherlands	١
DR. R. ELASHOFF BIOMATHEMATICS UNIV. CF CALIF. LCS ANGELES CALIFORNIA 90024	1
PROF. GECRGE S. FISHMAN UNIV. CF NORTH CARGLINA CUR. IN CR AND SYS. ANALYSIS PHILLIFS ANNEX CHAPEL HILL, NORTH CARCLINA 20742	1
DR. R. GNANACESIKAN EELL TELEPHONE LAB HOLPDEL, N. J. 07733	1
DR. A. J. GCLEMAN CHIEF, GR DIV. 2C5.C2, ADMIN. A428 U.S. DEPT. CF COMMERCE WASHINGTON, E.C. 20234	ì
DR. H. FIGGINS 53 BONN 1, POSTFACH 585 NASSESTRASSE 2 WEST GERMANY	1
DR. P. T. HOLMES DEPT. OF MATH. CLEMSON UNIV. CLEMSON SCUTH CAROLINA	1
29631 Dr. J. A. Hocke	1
Bell Telephone Labs Whippany, New Jersey 07733	
Dr. RobertHooke Box 1982 Pinehurst, No. Carolina 28374	1

LR. D. L. IGLEFART DEPT. CF C.F. STANFCRD UNIV: STANFCRD UNIV: CALIFERNIA	94305	1
Dr. D. Trizna, Mail Code 5323 Naval Research Lab Washington, D.C. 20375	•	1
Dr. E. J. Wegman, ONR, Cdoe 436 Arlington, VA 22217		J
DR. H. KOBAYASHI JBH NCEKTCHN HEIGHTS NEW YORK	10598	1
CR. JOHN LEHOCZKY STATISTICS DEPARTMENT CARNEGIC-MELLON UNIVERSITY PITTS BURGH PENNSYLVANIA	15213	1
DR. A. LEMOINE 1020 guinca ST. Falo altc. California	94301	1
DR. J. MACCUSEN UNIV. CF CALIF. LOS ANGELES CALIFORNIA		1
FROF. K. T. MARSHALL DEFT. OF OF NAVAL POSTGRACUATE SCHOOL MONTEREY	90024	1
CALIFERNIA DR. M. MAZUMEAR MATH. DEPT. ESTINGHOUSE RES. LABS CHURCHILL BEFE	53940	1
FITTSULRGH PENNSYLVANIA	15235	

DISTRIBUTION LIST

No. of Copies

PROF. W. M. FIRSCH INSTITUTE OF MATHEMATICAL SCIENCES NEW YORK UNIVERSITY NEW YORK IC453	1
FREF. J. B. KACANE DEFARTMENT OF STATISTICS CAFNEGIE-MELLON FITTS EURCH PENNSYLVANIA 15213	1
DR. RICHARD LAU EIFECTOR CFFICE OF NAVAL RESEARCH ERANCH OFF 1030 EAST GREEN STREET PASADENA CA 51101	1
DF. A. R. LAUFER CIRECTCR CFFICE OF NAVAL RESEARCH BRANCH OFF 1030 EAST GREEN STREET PASADENA CA 91101	ì
PROF. N. LEADBETTER DEPARTMENT OF STATISTICS UNIVERSITY OF NORTH CARCLINA CHAPEL HILL NOFTH CARULINA 27514	Ţ
ER. J. S. LEE J. S. LEE ASSOCIATES, INC. 2001 JEFFERSON DAVIS HIGHWAY SUITE 802 ARLINGTON VA 22202	1
PREF. L. E. LEE DEPARTMENT CH STATISTICS VIRGINIA HELYTECHNIC INSTITUTE AND STATE UNIVERSITY BLACKSBURG VA 24061].
EFCE. R. S. LEVENWORTH DEPT. OF THUUSTRIAL AND SYSTEMS ENCLOSEDRING OF FLORIDA GAINSWILLE FLORIDA 22011	1

	No. of copies
FROF G. LIEPERMAN STANFORD INIVERSITY DEFARIMENT OF GPERATIONS RESEARCH STANFORD CALIFORNIA \$4305	1
DR. JAMES R. MAAR NATIONAL SECURITY AGENCY FORT MEADE , MARYLAND 20755	1
FPCF. R. H. MAESEN DEPARTMENT OF STATISTICS UNIVERSITY OF MISSEURI COLUMBIA MO 65201	1
DR. N. R. MANN SCIENCE CENTER ROCKWELL INTERNATIONAL CORFORATION F.C. BOX 1085 THOUSAND CAKS CALLEGRNIA SIZEC	1
PROGRAM IN LOGISTICS PROGRAM IN LOGISTICS THE GEORGE WASHINGTON UNIVERSITY 707 22110 STREET, N. W. WASHINGTON, D. C. 20037	1
PROF. E. MASRY DEFT. APPLIED PHYSICS AND INFORMATION SERVICE UNIVERSITY OF CALIFORNIA LA JOLLA CALIFORNIA 92093	1
DF. BRUCE J. MCCONALD SCIENTIFIC DIRECTOR SCIENTIFIC LIAISON GROUP DEFICE CF. NAVAL RESEARCH AMERICAN EMBASSY - TOKYC AFC SAN FRANCISCO 96503	1

1 Dr. Leon F. McGinnis School of Ind. And Sys. Eng. Georgia Inst. of Tech. Atlanta, GA 30332 1 CR. D. R. MCNEIL DEFT. CF STATISTICS PRINCETON UNIV. FRINCETUN NEW JERSEY 08540 CR. F. MOSTELLER STAT. CEPT. HARVARC UNIV. CAMBRIEGE 1 PASSACHUSETTS 02139 DR. H. REISER IEM 1 THOMAS J. WATSCN YCRKTOWN HEIGHTS FES. CTR. NEW YCFK 10598 DR. J. RICREAN DEPT. OF MATHEMATICS ROCKEFELLER UNIV. NEW YORK NEW YORK 1 10021 DR. LINUS SCHRAGE UNIV. CF CHICAGE GRAD. SCHOOL OF BUS. 5826 GREENWECE AVE. CHICAGE, ILLINGIS 1 . 60637 Dr. Paul Schweitzer 1 University of Rochester Rochester, N.Y. 14627 Dr. V. Srinivasan 1 Graduate School of Business Stanford University Stanford, CA. 94305 1 Dr. Roy Welsch M.I.T. Sloan School Cambridge, MA 02139

No. of copies

No. of	Copies
--------	--------

CR. JANET M. MYHRE THE INSTITUTE OF DECISION SCIENCE FOR BUSINESS AND PUBLIC POLICY CLAREMONT MEN'S COLLEGE CLAREMONT CA 91711	1
MR. F. NISSELSCN BLREAU GF THE CENSUS ROGN 2025 FREERAL EUILEINC 3 WASHINGTEN, D. C. 2033	1
MISS B. S. CRLEANS NAVAL SEA SYSTEMS COMMAND (SEA OBF) RM 105C8 ARLINGTON VIRCINIA 20360	1
FROF. C. E OWEN DEPARTMENT OF STATISTICS SOUTHERN METHODIST UNIVERSITY CALLAS TEXAS 75222	1
Prof. E. Parzen Statistical Sceince Division Texas A & M University College Station TX 77843	J
DR. A. PETRASOVITS RCCM 207E , FCCC AND ERLG ELDG. TUNNEY'S PASTLRE CTTOWA , ENTARIC KIA-CL2 , CANADA	1
FRCF. S. L. PFCENIX SIBLEY SCHOOL OF MECHANICAL AND AERGSPACE ENCINEERING CORNELL UNIVERSITY ITHACA NY	l
DR. A. L. POWELL DIRECTOR CFFICE OF NAVAL RESEARCH BRANCH OFF 495 SUMMER STREET BOSTON MA 02210	1
MR. F. R. FRICFI CODE 224 CRESATIONSL TEST AND ONRS EVALUATION FORCE (UPTEVEDR) NORFOLE , VIRGINIA 20300 38	1

DISTRIBUTION LIST	No. of Copies
PROF. M. L. PURI DEFT. CF MATHEMATICS P.G. BOX F INCIANA UNIVERSITY FOUNDATION ELCOMINGTON IN 47401	1
FROF. H RCPBINS DEFARTMENT OF MATHEMATICS COLUMEIA UNIVERSITY NEW YORK, 10027	1
PFOF. M ROSENBLATT DEPARTMENT OF MATHEMATICS UNIVERSITY OF CALIFORNIA SAN DIEGO LA JOLLA CALIFORNIA 92093	l
PROF. S. M. RCSS COLLEGE OF ENGINEERING UNIVERSITY OF CALIFORNIA BERKELEY CA 94720	l
PROF. I RUBIN SCHOOL OF ENGINEERING AND AFPLIED SCIENCE UNIVERSITY OF CALIFORNIA LOS ANGELES CALIFORNIA J0024	1
PRCF. I. R. SAVAGE DEPARTMENT OF STATISTICS YALE UNIVERSITY NEW HAVEN, CONNECTICUT 66520	1.
FRCF. L. L., SCHARF JR DEPARTMENT OF ELECTICAL ENGINEERING COLORACO STATE UNIVERSITY FT. COLLINS, COLORACO E0521	1
PRCF. R. SERFLING DEPARTMENT OF STATISTICS FLORIDA STATE UNIVERSITY TALLAHASSEE FLORIDA 22306	1
PROF. N. R. SCHUCANY DEFARTMENT OF STATISTICS SOUTHERN METHODIST UNIVERSITY DALLAS , TE XAS 75222	1

.

PROF. C. C. SIEGMUND CEPT. OF STATISTICS STANFORD STANFORD CA 54305	l
FRCF. M. L. SEGOMAN DEPT. OF ELECTRICAL ENGINEERING POLYTECHNIC INSTITUTE OF NEW YORK BROCKLYN, NEW YORK 11201	1
DR. A. L. SLAFKOSKY SCJENTIFIC ADVISGR COMMANDANT OF THE MARINE CORPS WASHINGTON, D. C. 20380	1
CR. C. E. SMITH DESMATICS INC. P.C. BCX 618 STATE COLLEGE PENNSYLVANIA 16801	l
PROF. W. L. SMITH DEFARTMENT OF STATISTICS UNIVERSITY OF NORTH CARCLINA CHAPEL HILL NOFTH CARCLINA 27514	1
Dr. H. J. Solomon ONR 223/231 Old Marylebone R d London NW1 5TH, ENGLAND	l
MR. GLENN F. STAFLY NATIONAL SECURITY AGENCY FORT MEADE MARYLANO 20755	l
Mr. J. Gallagher Naval Underwater Systems Center New London, CT	1
Dr. E. C. Monahan Dept. of Oceanography University College Galway, Ireland	1

No. of Copies

DR. R. M. STARK STATISTICS AND COMPUTER SCI.	1 no. or ca
UNIV. CF DELAWARE NEWARK DELAWARE 19711	
FROF. RICHARC VANSLYKE RES. ANALYSIS CORP. BEECHWOOD CLD TAFPEN FO/C GLEN COVE, NEW YORK 11542	1
PRCF. JOHN W. TUKEY FINE HALL FRINCETON UNIV. PRINCETON NEW JERSEY	l
O8540 CR. THOMAS C. VARLEY CEFFICE OF NAVAL RESEARCH CODE 434 ARLINGTON	1
VA 22217 FRCF. G. HATSCN	1
FINE HALL FRINCETEN UNIV. PRINCETEN NEW JERSEY C8540	
PR. CAVIE A. SWICK ADVANCED PROJECTS GROUP CODE BIC3 NAVAL RESEARCH LAB. NASHINGTON CC - 20375	1
VR. WENDELL G. SYKES ARTHUR C. LITTLE, INC. ACCRN PARK CAMBRIDGE MA 02140	1
PROF. J. R. THEMPSON DEPARTMENT OF MATHEMATICAL SCIENCE RICE UNIVERSITY HEUSTON, TEXAS 77001	1
PROF. W. A. THEMPSEN DEFARTMENT OF STATISTICS UNIVERSITY OF MISSOURI COLUMBIA, MISSOURI 65201 41	1

DISTRIBUTION LIST

	No. of Copies
FREF. F. A. TILLMAN DEPT. OF INDUSTRIAL ENGINEERING KANSAS STATE UNIVERSITY MANHATTAN	1
K\$ 6 6506	
PROF J. L. TUKEY DEFARIMENT OF STATISTICS FRINCETON UNIVERSITY FRINCETON , N. J. 08540	ļ
PROF. A . F . VEINOTT DEFARTMENT OF OPERATIONS RESEARCH STANFORD UNIVERSTITY STANFORD CALIFORNIA 94305	1
DANIEL H. WAGNER STATION SOLARE DNE FACLI , FENNSYLVANIA 19301	ŗ
PREF. GRACE WAHBA DEFT. OF STATISTICS UNIVERSITY OF WISCONSIN MADISON W1	l
53706 PRCF. K. T. WALLENIUS DEFARTMENT OF MATHEMATICAL SCIENCES. CLEMSON UNIVERSITY CLEMSON, SOUTH CARCLINA 29631	1
PROF. BERNARD WIDROW STANFORD ELECTRONICS LAB STANFORD UNIVERSITY STANFORD CA	1
94305	•

DISTRIBUTION LIST

•

OFFICE OF NAVAL RESEARCH SAN FRANCISCO AREA OFFICE 760 MAFKET STREET SAN FRANCISCO CALIFORNIA 94102	.1
TECHNICAL LIBRARY NAVAL CRENANCE STATION INDIAN HEAD MARYLAND 20640	l
NAVAL SHIP ENGINEERING CENTER PHILADELPHIA DIVISION TECHNICAL LIBRARY PHILADELPHIA PENNSYLVANIA 19112	l
BUREAU OF NAVAL PRESONNEL DEPARTMENT OF THE NAVY TECHNICAL LIERARY WASHINGTON C. C. 20370	l
PRCF. V. AEDE'-HAMEED DEPARTMENT OF MATHEMATICS UNIVERSITY OF NORTH CARCLINA CHARLOTTE NC 28223	1
PROF. T. H. ANCERSON DEFARTMENT OF STATISTICS STANFORD UNIVERSITY STANFORD , CALIFORNIA S4305	1
PRCF. F. J. ANSCOMBE DEPARTMENT OF STATISTICS YALE UNIVERSITY NEW HAVEN CONNECTICUT C6520	l
PROF. L. A. ARCIAN INSITIUTE OF INCUSTRIAL ADFINISTRATIEN UNION COLLECE SCHENACIADY . NEW YORK 12308	l



